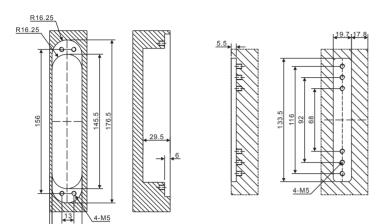
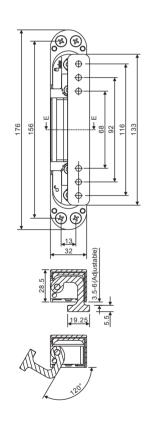


927.91.951 927.91.952 927.91.955 927.91.956

Concealed hinge system for unrebated interior doors

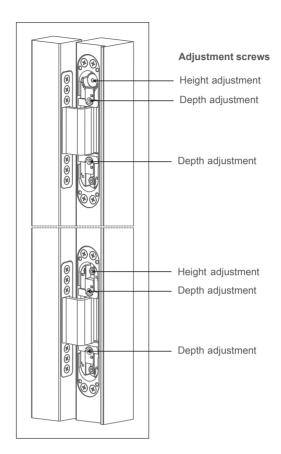




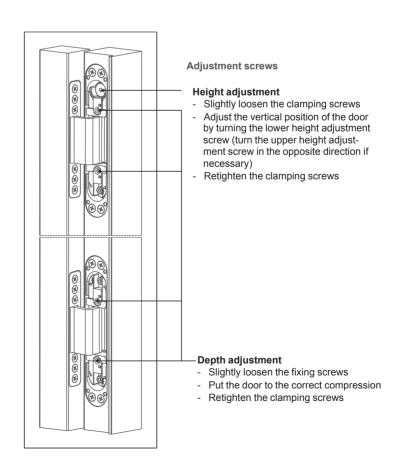
Installation

Wooden casing frame 29 4 29 5.5 Frame Door

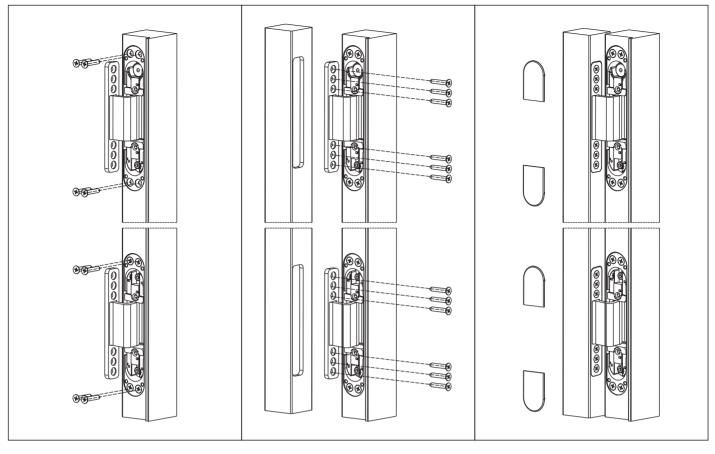
Screw the hinge using the enclosed M 5 screws.



Minimum door thickness=40mm







1

Conduct the routing, cutter \varnothing 24 mm , collar ring \varnothing 32 mm , screw hinge door part (marked as door)using \varnothing 5 mm wood screws.

Fasten hinge frame part depending on the frame type.



If required, please loose slightly the upper clamping screws for the height adjustment.

height adjustment.

Block frame:Screw with ∅5 mm wood screws



Install cover plates using the enclosed tapping screws onto frame and door part.

